

District Report Card 2018 - 2019

For more detailed information, please visit https://msrc.mdek12.org.



Lafayette County School District Oxford. MS



100 Commodore Dr. Oxford, MS 38655



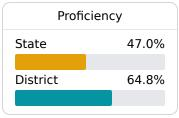
Dr. Adam Pugh adam.pugh@lafayetteschools.net

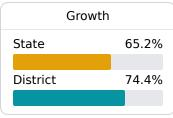
School Accountability Grade Components

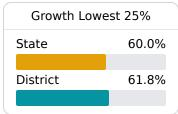
Mississippi's accountability system assigns "A" through "F" letter grades for schools and districts. Grades are based on student achievement, student growth, student participation in testing, and other academic measures.

Math

Measurements of student performance on the statewide math assessment.

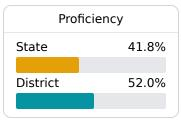


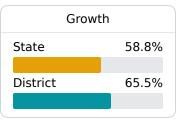


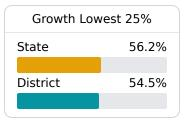


English

Measurements of student performance on the statewide English language arts (ELA) assessment.







College & Career

Readiness

State

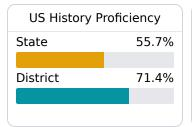
District

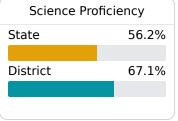
27 /10/

27.3%

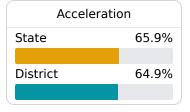
Other Measures

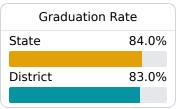
Other measurements of student performance that factor into the accountability grade.

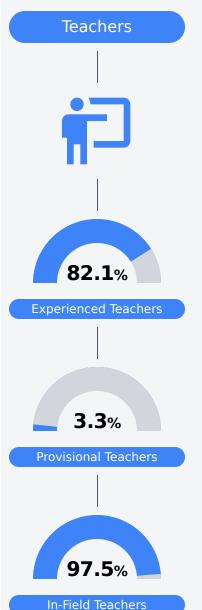




State	37.470						
District	39.3%						
English Learners							
State	17.0%						

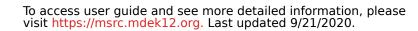






Teacher Data

206.0

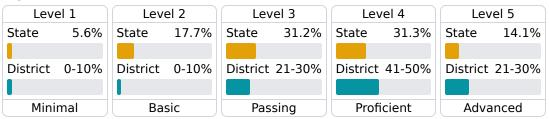


Detailed Assessment and Other Data

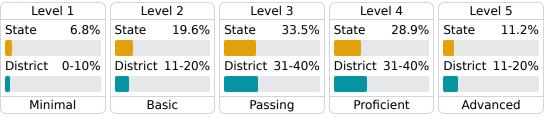
Student Performance

The following information shows each level of student performance on statewide assessments.

Math



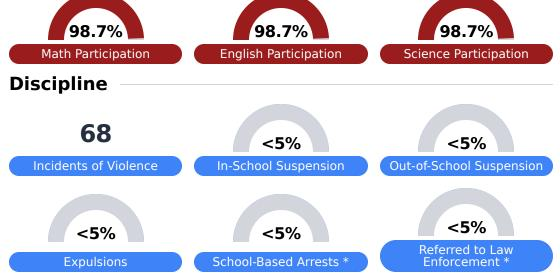
English



Science

Level 1		Level 2		Level 3		Level 4		Level 5	
State	10.3%	State	13.6%	State	23.4%	State	36.0%	State	16.7%
District	6.1%	District	8.3%	District	21.6%	District	44.5%	District	19.5%
Minimal Basic		Passing		Proficient		Advanced			

Student Assessment Participation



^{*} Source: 2015-2016 Civil Rights Data Collection

Other Data



Chronic Absenteeism



\$9,081.72

Per-Pupil Expenditure



Post-Secondary Enrollment



38.0%

Advanced Course **Participation**

